The Strategic
JOURNAL OfBusiness & Change
MANAGEMENT

ISSN 2312-9492 (Online), ISSN 2414-8970 (Print)



www.strategicjournals.com

Volume7, Issue 4, Article 001

HR PRACTICES AND EFFICIENCY OF PUBLIC ADMINISTRATION IN DEVELOPING COUNTRIES: A CASE OF ETHIOPIA

Abebe, M. K.



Vol. 7, Iss. 3, pp 1 – 19. October 1, 2020. www.strategicjournals.com, ©Strategic Journals

HR PRACTICES AND EFFICIENCY OF PUBLIC ADMINISTRATION IN DEVELOPING COUNTRIES: A CASE OF ETHIOPIA

Abebe, M. K.

Department of Management, College of Business and Economics, Bahir Dar University [BDU], Ethiopia

Accepted: September 28, 2020

ABSTRACT

The purpose of this study was to analyze the relationship between HRM practices and employee performance in public service organizations namely Amhara Regional Civil Services Commission, Ethiopia. It would be interesting to know whether the variables behave the same way they do in a private sector organization. In its attempt, this paper considered the role of employee Social Exchange Theory (SET) and Ability, Motivation, Opportunity (AMO) theory framework. For this purpose data were collected through a structured questionnaire from a sample size of 257 managerial and non-managerial employees working in different offices under ANRS Civil Service Commission. The PLS-SEM3 was used to analyze the data to determine the impact of HRM practices on employee performance. The result showed that employee engagement in the form of training & development and opportunity for career development have a significant positive impact on employee performances. The perceived organizational support in the form of performance appraisal, compensation and benefits and leadership practices showed significant positive impact on employee performance. However there was no evidence for HRM practices to have direct influence on the performance; it is mediated through employee engagement and perceived organizational support (POS).

Key words: HRM practices, POS, Employee Engagement, employee performance, PLS-SEM

CITATION: Abebe, M. K. (2020). HR practices and efficiency of public administration in developing countries: A case of Ethiopia. *The Strategic Journal of Business & Change Management*, 7(4), 1 – 19.

INTRODUCTION

The best HR practices include providing security, hiring right people, self-managed and effective teams, fair and performance based –compensation, training in relevant skills, creating a flat and egalitarian organization and making information easily accessible to those who need it. When these best practices are combined they form bundles which create synergies. They become the sources competitive advantage to the organization.

Human resources management in the Ethiopian civil service is based on a number of administrative rules and regulations that have served governments in the last four decades. As such, the management of the Ethiopian civil service is characterized by tactical management, entangled with procedures that serve public authorities for short-term decisions. This paper was an attempt to relate the existing civil service management system in Ethiopia to strategic management, which, as confirmed by several studies, is non-existent in the Ethiopian civil service. The paper examines the implications of this absence of strategic management for human resources management in the Ethiopian civil service. In this connection, problems associated with human resources need assessment job analysis and design, staff selection and associated with human resources need assessment job analysis and style , staff selection and recruitment, career and succession plans, employee transfer, promotion and training are considered in addition, the performance evaluation, remuneration, appeal and grievances systems currently in place, at federal and regional levels, are looked at, and some prominent organizational and management are discussed. It was hoped that this paper would help provoke a discourse se on the strategic problems of and potential solutions to these in the Ethiopian civil service, The purpose of this study is to analyze the relationship between HRM practices and employee performance in public service organization namely Amhara Regional Civil Services Commission, Ethiopia. It will be interesting to know whether the variables behave the same

way they do in a private sector organization. In its attempt, this paper considered the role of employee Social Exchange Theory (SET) and Ability, Motivation, Opportunity (AMO) theory framework

REVIEW OF LITERATURE

A number of studies are found in HRM practices and their impact on organizational performance. Huselid (1995) established that high involvement HRM practices have positive relationship with productivity, corporate performance and financial performance. Effective selection and recruitment practices were found to have positive relationship on top- class performance according to Harel and Tzafrir (1996) and Delaney & Huselid (1996). Authors like Arthur (1994), Huselid (1996) found effective recruitment practices have positive influence on training and development. The HR systems could significantly improve the performance of organizations when they are aligned with the right type of production strategy (Youndt et al). Birdi et al (2008), in their study on the impact of HRM practice on productivity concludes that employee empowerment and extensive training positively contributes for the organization. Khan (2010) evaluated the effects of human resources management on organizational performance in oil and Gas industry in Pakistan. Similarly a significant positive relationship was found between compensation and promotion practices and perceived employee performance in a study conducted among University teachers in Pakistan (Shahzad et al., 2008). Even in small businesses the HRM practices play a critical role in deciding organizational performance. Collins et al (2005) investigated the small businesses and found that HRM impact employee performance significantly. However Guest (2002) argued that impact of HRM on performance depends on workers response to HRM activities. Hence the perceptions of HRM practices by the employee cannot be ignored. If the perception is positive the impact will be positive and vice versa. Wright et al (2003) contended that employees will make discretionary effort in commitment to the

organization if proper HRM is in store. Marwat et al., (2009) examined the impact of HRM on perceived employee performance in the telecom sector in Pakistan and found existence of high degree of correlation between the variables. Baloch et al (2010) analyzed the impact of compensation, promotion, performance evaluation on perceived performance. The results of correlation indicated a significant and positive relationship among them.

Another dimension of HRM is training and development. Doyle (1997) found that training and motivation has a positive impact on performance of employees. Anything that offers learning experience is training and it is focusing on fixing a (Paul and Anantharaman specific issue (2003)).Training leads to increased motivation, which in turn, contributes to productivity of the organization.

There have been guite a number of studies on perceived organizational support (POS) in recent times. Rhoades & Eisenberger (2002) conducted meta-analysis covering 70 POS studies carried out through 1999. They reported finding a highly statistically significant relation between POS and performance. More recent meta-analytic studies (Kurtessis et al, 2015) found a consistent positive relationship between POs and organizational performance. Shoss et al., (2013) proposed abusive supervision will result in negative valuation by employees and consequently they withhold positive contributions to it. Neaves and Eisenberger (2012) found perceived organizational support was positively related to failure-related trust among subordinates and supervisors. In order to understand the direction of association between POS and extra role performance Chen et al (2009) assessed POS and extra role performance 2 times separated by a 3 year interval among 199 employees and they found positive association between POS and extra performance. Similar inferences were reached by studies made by Hayton et al (2006), Lynch et al (1999), Eisenberger Et al(1986). Social Exchange Theory (SET) explains

the relationship between POS and productivity. Many authors have conducted their studies in the SET framework. For example, Cropanzano & Mitchell (2002), Tepper et al (2004), Harvey et al (2007) analyzed job performance, employee attitude and psychological wellbeing respectively. As the employees feel valued their tendency to stay at the organization, to move forward, to initiate and implement strategies will increase.

In recent research the concept of employee engagement has become a widely researched one. The level of commitment and involvement an employee has towards an organization contributes to the success of the organization. Employee engagement initiative has a direct impact on the organizations' productivity. The impact of engagement (or disengagement) can manifest itself through productivity and organizational performance, outcomes for customers of the organization, employee retention rates, organizational culture, and advocacy of the organization and its external image (Schaufeli and Bakker 2008). The engaged employees add a lot of meaning to their affiliation with their organization (Bowen & Ostroff, 2004).With regard to pay and remuneration, authors like Buckingham and Coffman (2005) stated that mere bringing pay to market levels is not sufficient to maintain employee engagement. Saks (2006) argues that employees will engage themselves in different degrees and in response to the resources they receive from their organization. According to Mone and London (2010) organization must work to develop and nurture engagement because it is the barometer that determines the association of employee with organization. A positive association of employee engagement with individual and organizational performance had been found in the studies by Nazir and Islam (2017), Hansen et al (2014). Employee engagement has been conceptualized differently by different authors. For example, Schaufeli et al (2002) considers EE as a positive, full of energy and job related state of mind with vigor and dedication. Another aspect of the impact on HRM is its impact on employee performance (EP).Significant literature support is available for the positive association HRM and employee productivity.

For example, Mathis et al (2009) and Gibson (2012) have studied the link between HRM and employee performance and found significant positive associations between them. We come across a number of studies on the effect of perceived organizational support on several employee behaviors. In their study, Hassan et al (2014) found POS significantly moderated the relationship between deep acting and job performance. Hur et al (2015), Duke et al (2009) established that employees' work efforts enhance their job performance. POS is the extent to which employees perceives that the organization values their contribution and cares about their well beings. (Guan et al (2014).Declarative knowledge, procedural knowledge and motivation are the three factors in employee performance which makes them perform better than others. There is a direct relationship between poor perception about organizational practices and disengagement when they do not have POS. Prior research (e.g., Shantz et al., 2014; Hur et al., 2013; Chen et al., 2012) inferred negative perceptions not likely to exert poor outcomes as other organizational resources. Chin (1998), Hair et al., (2013) have shown methods by which one can get results in structural equation modelling. Wong, Ken Kwong-Kay (2013) has described how to use PLS-SEM in structural equation modeling.

Human Resource Management Practices

HRM practices interact in predicting firm performance, such that HRM systems consisting of practices that enhance workforces' ability, motivation, and opportunity that lead to higher organizational performance . From the review of literature researcher identified three major HR practices: Recruitment and Selection, Performance Appraisal, and Career Development (Cianni and Wnuck, 1997; Paul and

2003).This also includes Anantharaman job description, performance appraisal, and compensation. John Delery and Nina Gupta (2016) alternative conceptualizations of test the relationship between systems of human resource management (HRM) practices and organizational effectiveness. The authors describe a framework suggesting a complex relationship between HRM practices and organizational effectiveness, test this approach empirically in a large sample of US motor carriers, and compare the results to those derived using other approaches prevalent in the strategic HRM literature. The results supported the general hypothesis that HRM practices enhance organizational effectiveness, provided some evidence that HRM practices can enhance each other's effectiveness, and underscore the value of theory driven methodological approaches.

H¹: HRM practices positively influence employee performance

H₂: HRM practices positively influences employee engagement

Perceived organizational support (POS)

As already mentioned, perceived organizational support (POS) is the degree to which employees believe that their organization values their contributions and cares about their well-being and fulfills socioemotional needs. According to Eisenberger et al (1986) POS is generally thought to be the organization's contribution to a positive reciprocity dynamic with employees, as employees tend to perform better to reciprocate received rewards and favorable treatment. Research has demonstrated that employees are differentially committed to multiple foci such as top management, supervisors, and coworkers (Becker, 1992; Mathieu &Zajac (1990); Reichers (1986). This multidimensional approach to organizational commitment suggests that commitment with the organization as a focus should be more highly related to positive discretionary actions on the part of the organization than positive discretionary acts attributable to other foci such as the supervisor (Reichers, 1985). (Shore, L.M. & Shore, T.H. (1995)) says that in order to meet socioemotional needs and to assess the benefits of increased work effort, employees form a general perception concerning the extent to which the organization values their contributions and cares about their well-being. Such POS would increase employees' felt obligation to help the organization reach its objectives, increase their identification with the organization, and contribute to their expectation that improved performance would be rewarded. Behavioral outcomes of POS would include increased in-role and extra-role performance, increased organizational commitment, decreased and withdrawal behaviors such as absenteeism and turnover.

H₃: HRM practices positively influences POS

POS and Employee Performance

Behavioral outcomes of POS include increases in inrole and extra-role performance and decreases in withdrawal behaviors such as absenteeism and turnover. Organizational support theory (OST) proposes that employees form a generalized perception concerning the extent to which the organization values their contributions and cares about their well-being (perceived organizational support, or POS).This impacts the employee performance.

H₄: POS positively influences employee performance

Employee Engagement and Employee Performance Employee Engagement and Organizational Performance Employee engagement is a critical ingredient of individual and organizational success. It predicts employee outcomes, organizational success, and financial performance. The impact of engagement (or disengagement) can manifest itself through productivity and organizational performance, outcomes for customers of the retention organization, employee rates, organizational culture, and advocacy of the organization and its external image (Schaufeli and Bakker 2008) . Further, Employee engagement is a

powerful concept that organizations can utilize to improve many of their business functions, including safety performance. The degree of employee engagement is directly related to addressing the six fundamental elements above and the level of involvement that employees are given in managing their work processes, practices, and activities. Some of the ways that employees can become involved in addressing the safety of the work in which they are going to be engaged may include participating in production goal assessment, having input into planning the work, assessing the risk, evaluating the procedures, suggesting possible practice methods, addressing logistics, selecting risk mitigation techniques, having the "right" information, etc. Of course, this will require that the workforce be capable, skillful, knowledgeable, and motivated. The organization will have to have selected the "right" workers as well as supervisors, have staffs that are knowledgeable of the operational functions, and have a deep understanding of human nature. They will also have to have an enlightened leadership, a culture and climate that foster and support engagement, and integrated and aligned organizational and operational systems. There has to be robust and open communication, fair treatment, and feedback as well as opportunity for growth and development. The degree to which these aspects are implemented and function seamlessly will determine the level of engagement and the outcomes that drive the organization's success.

AMO theory stresses that employee' abilities, motivations, and opportunities contribute to organizational performance; this is an integrating perspective illustrating why and how leaders and strategic HRM practices promote firm performance. Human resource practices are a source of capabilities that allows firms to learn and capitalize upcoming opportunities that determines how firms compete. The organization performance depends to the extent employees display discretionary behaviors of the employees. The discretionary behaviors of employees are the result of the extent of engagement levels of the employees. The employee benefitted by the organizational practices and resources may commit to react positively in kind and repay in some form to the organization. The reciprocity levels of employee perceptions over practices are by engaging in behaviors directed at the organization. Within Social Exchange Theory, engaged employees feel an intrinsic obligation to be socio emotionally attached to the source of engagement namely, their work and their employing organization. The engaged employees add a lot of meaning to their affiliation with their organization.

H₅: Employee engagement positively influences employee performance

DATA AND METHODOLOGY

ANRS Civil Service and Human Development Commission were chosen because it was the major public service provider in Amhara region. The nature of the study needed both primary and secondary data. The primary data was collected from employees and experts working in public organizations under the ANRS Civil Service and Human Development Commission while secondary data was collected from documents developed by public and governmental organizations, articles, reports, and directives developed on human resource planning, job analysis, job description, job specification and performance. There were 45 regional offices of ANRS Civil Service Commission in the region. Out of total number of bureau, 30 % were selected. The population of the survey constituted the management and non-management staff of the Civil services department of Amhara Region, Ethiopia. Using the Yamane formula, the sample size was determined. This sample size

fulfilled the requirement for running the partial least square model. 280 structured questionnaires were distributed and 257 usable questionnaires were received. The response rate was 91.4%. This formed the base sample of the study. Data were collected during one month period in May 2019.

Existing measurement scales were used and all the selected scales were English-based. The survey questionnaire comprised four sections i.e. employee engagement, HRM practices, POS and employee performance and also demographic information of respondents. A total of sixteen items scale representing four aspects namely employee engagement, perceived organizational support (POS), HRM practices, and employee performance was adapted. This study aimed at exploring the impact of HR practices in public sector organizations with special reference to ANRS Civil Services and Human development Commission. Using a Survey data from 258 valid responses collected from the employees of these organizations PLS-SEM algorithm was employed to test the proposed model. Further SPSS was used to examine the mediating effects of intermediate variables considered in this study.

The Model Development

Organizations need to have competent human resource to achieve the organizational objectives. They have to undertake more serious and realistic preparations on human resource planning, job analysis, recruitment and selection. From the policy making point of view it will be useful to know how much the organizations are adhering to rules and principles of recruitment and selection procedures. The following diagram showed the theoretical framework of the study.

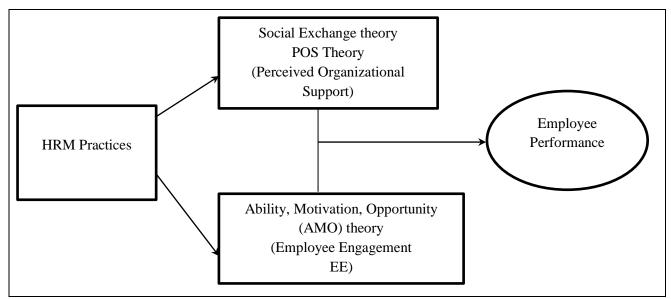


Figure 1: Theoretical Framework

The PLS-SEM3 algorithm was used to estimate the proposed model using two step method. First, we estimated the measurement model to examine reliability and validity of the instrument and then structural model is estimated to test the hypotheses. Because of the complexity of the model (paths and indicators), PLS-SEM was suitable for this research. Further, PLS-SEM is suitable for this study as it is less restrictive on sample size and

data distribution. (Eastin et al (2007); Johnson & Indvik (2003)). It has been indicated the PLS estimation requires samples 10 times the largest number of structural paths directed at a particular construct in the model. (Thompson et al (1995) and the same in this study met necessary conditions for using PLS estimation. In addition to that, direct effect and indirect effects of the model were estimated.

Path Analysis

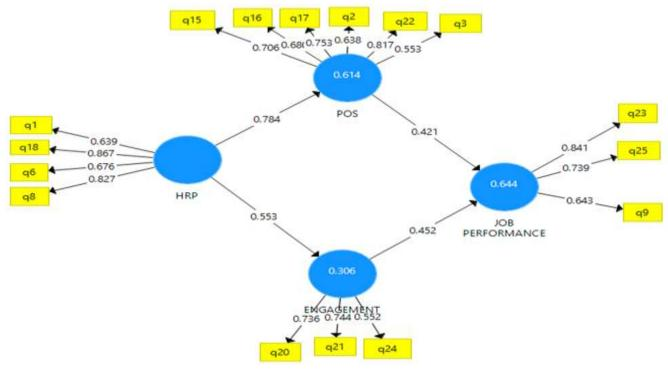


Figure 2: Path Analysis

The Measurement Model

Prior to estimating the path coefficients and effect size in the structural model, the indicator reliability, internal consistency, discriminant validity and convergent validity of the measurement model were examined to ensure that they are satisfactory (Wong, 2013). Indicator reliability was checked to outer loadings for all items of latent variables. It was found that all variables had loadings between 0.6 and 0.85 satisfying minimum threshold suggested by Hair et al., (2013). The estimated values were furnished in Table 1. The convergent validity was then assessed by examining the values of average variance extracted AVE (Fornell & Lacker, 1981). Bagozi and Yi (1968) suggested that the AVE threshold level of 0.5 was an indicator of convergent validity. All the variables under consideration exceeded this level. Next the composite variability was examined. The goal of a reflective model is to ensure the reliability and validity of the construct measures and to provide

support for the suitability of their inclusion in the Path model Asgari (2016). Furthermore, composite reliability David, (2016)) is a preferred alternative to Cronbach's alpha as a test of convergent validity in a reflective model. Composite reliability varies from 0 to 1, with 1 being perfect estimated reliability. In an exploratory model, composite reliabilities should be equal to or greater than 0.6 Chen (1998). When modeling for confirmatory purposes, composite reliabilities should be equal or greater than 0.7, while 0.8 is considered good for confirmatory research (David, 2016).

Composite reliability for the reflective constructs was also provided for. The composite reliability values for all the constructs were found to be greater than 0.7 indicating good level of internal consistency (Andreassen et al (2014)). A threshold level of 0.6 or higher was indicated by Lim (2002) to demonstrate a satisfactory reliability by not exceeding the 0.95 level. The results were presented in Table 1.

The Measurement Model

Table 1: Outer Loadings

	Employee Engagement	HRP.	Employee Performance	Perceived Organizational Support
Q1		0.659		
Q15				0.706
Q16				0.680
Q17				0.753
Q18			0.867	
Q2				0.658
Q20	0.736			
Q21	0.744			
Q22				0.817
Q23			0.841	
Q24	0.6552			
Q25			0.739	
Q3				0.653
Q6		0.676		
Q8		0.651		

Table 2: Reliability Measures

	Cronbach's	rho_A	Composite	Average Variance
	Alpha		Reliability	Extracted (AVE)
Employee Engagement	0.612	0.617	0.721	0.511
HRP	0.751	0.754	0.842	0.575
Employee Performance	0.691	0.698	0.788	0.556
Perceived Organizational Support	0.783	0.785	0.848	0.502

Page: - 8 -

The discriminant validity was assessed to examine the extent to which each construct is empirically distinct from other constructs in the Structural model. The discriminant validity is met for the research as the square roots of AVE for all the **Table 3: Fornell-Larcker Criterion** variables are larger than the corresponding LVC as indicated in the diagonal matrix in bold. This satisfied Fornell-Larcker Criterion. This was shown in table 3.

Discriminant Validity

	Employee	HRP	Employee	Perceived Organizational
	Engagement		Performance	Support
Employee Engagement	0.714			
HRP	0.553	0.759		
Employee Performance	0.692	0.597	0.746	
Perceived organizational Support	0.687	0.754	0.732	0.696

All the results presented above for the measurement model proved that the model has a good indicator reliability, internal consistency, convergent validity and discriminant validity. Thus, it was inferred that the constructs of the model were statistically distinct and proceeded to estimate and test the structural model

The Structural Model

After examining the measurement model, we evaluated PLS-SEM results for the structural model. Standard assessment criteria included the statistical significance and relevance of the path coefficients, the coefficient of determination and blindfolding cross validated redundancy measure Q². The values calculated were shown in the subsequent tables.

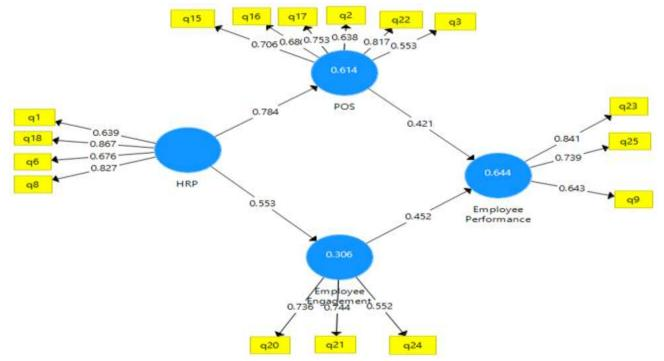


Figure 3: Path Analysis

Structural Path analysis

The Figure 3 presented the path analysis. The relationship between constructs was determined by

examining their path coefficients and related tstatics via bootstrapping procedure. The path coefficient showed that all the four structural model relationships are significant, confirming the hypothesis proposed in the research construct relationship. The results of the PLS structural model supported to infer that the HRP has the strongest effect on POS (β =0.784, P<0.001) confirming hypothesis 3. The HRP has reasonably good effect on employee engagement (B=0.553, P<0.001) .This result confirms hypothesis 2.Perceived Organizational Support found to have positive influence on employee performance (β =0.421, P<0.001) confirming hypothesis 1.The employee engagement positively influence employee performance. The path coefficient associated with EE to EP was found to be β =0.452 and P<0.001, thereby confirming hypothesis 4. These results confirm that all the constructs are supported.

The findings of PLS-SEM showed that all the HRM practices namely career advancement, job security and performance feedback were positively and significantly related to employee engagement which is consistent with SET. It indicates that the presence of proper HRM practices Systems in the work-place gives strong signals to their employees that they are valued, appreciated and recognized within the organizations. Similarly the positive and significant relationship found between HRM practices and POS and that of HRM and Employee performance is consistent with AMO theory.

Regarding the total indirect effect, HRM practices positively influence employee performance with POS and EE as the mediating variables. As per the estimated relationship in which the \mathcal{B} =0.580, P<0.001, confirms the hypothesis that HRM practices positively and significantly influence employee performance.

	Original Sample	Sample Mean	Std Deviation	t staistic	Р	Inference
HRP->EE	0.553	0.553	0.046	12.012	0.000	Accept
HRP->POS	0.784	0.787	0.020	39.345	0.000	Accept
POS->EP	0.421	0.420	0.051	8.339	0.000	Accept
EE->EP	0.452	0.455	0.057	7.914	0.000	Accept

Table 4: Path Analysis

Measuring the value of R²

In PLS path models, the squared correlation values of 0.67,0.33 and 0.19 are considered as substantial, moderate and weak respectively (Chin 1998). The R2 value of latent endogenous construct employee performance and that of POS is greater than 0.6 and the values are considered to be. The PLS diagram shown above indicated that the two constructs EE and POS jointly explained 64.4 % of the variance of the endogenous construct EP.

Effect Size (f²)

The effect size is the measure of impact of each predictor construct on the dependent construct. In the PLS path model, when an independent construct is omitted from the model, it measures the changes in squared correlation values and determines whether the omitted independent construct has substantive effect on the value of the dependent construct. The effect of predictor independent construct is large at the structural level if f^2 is 0.35 and it is medium if f^2 is 0.15 and small if f^2 is 0.02 (Cohen 1988). The results and inference were tabulated in Table 5.

Dependent construct	Independent construct	Effect size	Inference
EEE	HRP	0.441	Medium to large effect
POS	HRP	1.590	Large effect
EP	EEE	0.303	Medium to large effect
EP	POS	0.263	Medium effect

Table 5: Effect Size (f²)

Predictive Relevance (*Q*2)

In addition to the size of R^2 , the predictive sample reuse technique (Q²) can effectively be used as a criterion for predictive relevance. Based on blindfolding procedure, Q² evaluates the predictive validity of a large complex model using PLS. While estimating parameters for a model under blindfolding procedure, this technique omits data for a given block of indicators and then predicts the omitted part based on the calculated parameters. Thus, Q² showed how well the data collected empirically can be reconstructed with the help of the model and the PLS parameters. Q² can be obtained using two different types of prediction techniques, that is, cross validated communality and cross validated redundancy. The first one is obtained by predicting data points using latent

variable score, whereas the latter one is obtained by predicting the questionable blocks using the latent variables used for prediction. Chin (2010) suggests using the latter to estimate the predictive relevance of a large complex model. Q^2 is generally estimated using an omission distance of 5-10. Lee Chuan [2018] stated that in a researcher model where the Q^2 value(s) is found greater than 0, it is considered that the model has a predictive relevance. The cross-validated redundancy value (Q2) as suggested by Chin [ibid.] is greater than 0 and suggests that the model has predictive relevance. The rule of thumb indicates that a cross validated redundancy Q 2 > 0.5 is regarded as a predictive model (Chin 2010).The estimated Construct cross validate redundancy results are furnished below:

Latent endogenous construct	SSO	SSE	$Q^2 = (1 - \frac{SSE}{SSO})$	Inference
Employee Engagement	127.980	110.394	0.137	Medium predictive relevance
Employee Performance	125.051	74.471	0.404	Large predictive relevance
POS	204.25	141.605	0.307	Large predictive relevance

Model's Predictive Relevance

The quality of partial least squares path model is evaluated by calculating Q2 statistics. It is the capability of the model to predict by repeating the observed values by the model itself through blind folding procedures (Tenenhaus et al 2005). In structural equation models, Q2 greater than zero means the model has predictive relevance and less than zero means the model lacks predictive relevance. As a relative measure of predictive relevance, values of 0.02, 0.15, and 0.35 indicate that an exogenous construct. The latent constructs employee performance and POS were found to have large predictive relevance. In general it can be said that the model has good predictive relevance.

Mediation in PLS-SEM

Mediation occurs when a third mediator variable intervenes between two other related constructs. More precisely, a change in the exogenous construct causes a change in the mediator variable, which, in turn, results in a change in the endogenous construct in the PLS path model. Thereby, a mediator variable governs the nature (i.e., the underlying mechanism or process) of the relationship between two constructs.

Analyzing the strength of the mediator variable's relationships with the other constructs allows substantiating the mechanisms that underlie the cause-effect relationship between an exogenous construct and an endogenous construct. In the simplest form, the analysis considers only one mediator variable, but the path model can include a multitude of mediator variables simultaneously (i.e., multiple mediator analysis).

Constructs POS and EE mediate in parallel the relationship between constructs HRM and EP. In SmartPLS, the results of the PLS-SEM algorithm and the bootstrap procedure include the direct, the total indirect effect, the specific indirect effects, and the total effect. These outcomes, which are available in the SmartPLS results reports, permit conducting a mediator analysis (e.g., as suggested by Hair et al. 2017). Note that the SmartPLS results allow analyzing both single and multiple mediation models (i.e., parallel and serial mediation).The decision tree of SmartPLS on mediation. To analyze a mediator model, Zhao et al. (2010) suggest a model, as shown in the following figure, which Hair et al. (2017) also propose to use for PLS-SEM:

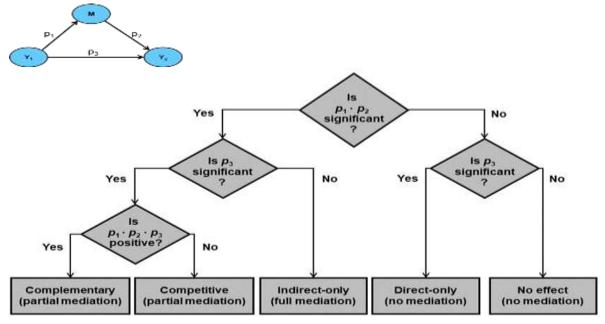


Figure 4: Analyze a mediator model

The ρ 3 is the value of path coefficient between HRM and EP. It was found that it is insignificant. At the same time value of ρ 1 (HRM to POS) and ρ 2 (POS to EP) and ρ 1× ρ 3 were found to be significant.

When considering multiple mediators, the researcher shall analyze the model that has all relevant mediators at an equivalent time (as, for instance, shown within the above figure). For such a mediator model, one can use the before described analysis procedure as suggested by Hair et al. (2017) and Zhao et al. (2010). It also allows in a

multi mediator model to analyze the total indirect effect (p1·p2+p4·p5) for the total mediation via both mediators M1 and M2. Alternatively, the researcher can use the procedure to analyze the specific indirect effects per mediator variable (i.e., p1·p2 for the M1 mediator and p4·p5 for the M2 mediator). Indirect effect (p1·p2+p4·p5) was estimated to be 0.58 which is higher than 0. These confirmed that the relationship between HRM and employee performance (EP) is mediated through POS and EE. Table 7: Indirect effect

		Original Sample	Sample Mean	Std Deviation	t staistic	Р	Inference
Н	RP->EP	0.580	0.582	0.031	18.609	0.000	Accept

Model Fit

The standardized root mean square residual (SRMR) is the difference between the observed correlation and the predicted correlation. It allows assessing the average magnitude of the discrepancies between the observed and expected correlations as an absolute measure of (model) fit criterion. A value less than 0.10 and of 0.08 are considered an honest fit [Hair et al). The saturated model is the model that assesses correlation between all constructs and the estimated model is a model that is based on a

complete effect scheme and takes the model structure under consideration. The results indicated that the model was a good fit as SRMR was less than 0.08. A value less than 0.15 or of 0.08 in a more conservative version; (Hu and Bentler, 1999) were considered a good fit. Henseler et al. (2014) introduce the SRMR as a goodness of fit measure for PLS-SEM which will be wont to avoid model misspecification. In this study SRMR value was found to be 0.147 which reflected a moderately good fit.

	Saturated Model	Estimated Model
SRMR	0.141	0.147
D_ULS	2.690	2.921
D_G	1.796	1.268
Chi square	1475.53	1502.002
NFI	0.442	0.432

Table 8: The Standardized Root Mean Square Residual

The value of the d_ULS and d_G in itself do not pertain any value. Only the bootstrap results of the precise model fit measures allow an interpretation of results. More specifically, since the d_ULS and d G (and SRMR) confidence intervals are not obtained by running the "normal" bootstrapping but the **Bollen-Stine** procedure, adapted procedure, their bootstrapping results interpretation somewhat differs from the "normal" bootstrap outcomes. The bootstrap routine provide the confidence intervals of these discrepancy values. A model fits well if the difference between the matrix implied by your model and therefore the empirical matrix is so small that it are often purely attributed to sampling error. Hence, the difference between the matrix implied by your model and therefore the empirical matrix should be nonsignificant (p > 0.05). Otherwise, if the discrepancy is critical (p < 0.05), model fit has not been established. In this study p established the model fit.

One of the primary fit measures proposed within the SEM literature is the normed fit index by Bentler and Bonett (1980). It computes the Chi² value of the proposed model and compares it against a meaningful benchmark. Since the Chi² value of the proposed model in itself doesn't provide sufficient information to gauge model fit, the NFI uses the Chi² value from the null model as a yardstick. Literature, however, does not explain how the PLS-SEM Chi square value differs from the CB-SEM one.

The NFI is then defined as 1 minus the Chi square value of the proposed model divided by the Chi square values of the null model. Consequently, the NFI results in values between 0 and 1. The closer the NFI to 1, the better the fit. In this study NFI value was 0.442 which implied moderately well fit.

DISCUSSION AND CONCLUSION

The objective of this study was to identify the predictors of employee performance and to

investigate whether POS and EE can act as a moderator variable on the relationship between HRM practices and employee performance in ANRS Civil Services Commission, Ethiopia. The findings of PLS-SEM showed that all the HRM practices namely career advancement, job security and performance feedback were positively and significantly related to employee engagement which is consistent with SET. It indicated that the presence of proper HRM practices systems in the work-place gives strong signals to their employees that they are valued, appreciated and recognized within the organizations. Furthermore, this study found the positive relationship between performance HRM practices and employee engagement.

Another objective of this study was to investigate the moderating role of POS such that employees with poor perceptions of HRM practices will show higher levels of engagement if they have higher POS than the employees with lower POS. Results revealed that POS moderates the relationships between all the HRM practices and employee performance. In fact, POS can compensate for the relatively poor perceptions of HRM practices. Employees who hold poor perceptions regarding their HRM practices are no longer to show a lower level of engagement in the workplace if they have a higher level of organizational support.

Alternatively, employees with poor perception about organizational practices are likely to exert disengagement when they don't have POS. With this view, prior research (e.g., Shantzet al., 2014; Hur et al., 2013; Chen et al., 2012) argued that negative work behaviors are not likely to exert poor work outcomes as other organizational resources such as POS can buffer the relationship. This finding can be interpreted under the social exchange perspective. It suggests that when individuals work under lack of job related resources, they tend to have other organizational resources to cope with the situation that may positively impact on employees' behavioral outcomes. In other words, in the highly demanding work context in which employees need to be as engaged as possible towards their work, they expect higher organizational support to maintain their membership within the organization. The presence of a higher level of organizational support can compensate for a relatively low level of job related resources that result in employees' positive attitudes as employees exert higher energy in investing extra effort in the workplace.

REFERENCES

- Agarwal, U. (2014). Examining the impact of social exchange relationships on innovative work behavior: Role of work engagement. Team Performance Management, 20(3/4), 102-120.https://doi.org/10.1108/TPM-01-2013-0004
- Arthur, J. (1994) Effects of human resource systems on manufacturing performance and turnover. *Academy of Management Journal* 37(3). pp. 670-687.
- Asgari A. Introduction to Structural Equation Modeling Partial Least Squares (SEM-PLS). 2016. Available at:https://www.slideshare.net/pallobby/introduction-to-structural-equa tion-modeling-partial-least-squares-sempls-61043221
- Baloch, B.Q, Ali, N., Kiani, S.T, & Ahsan, A. (2010). Relationship between HR Practices and Perceived Employees 'Performance of Bankers in NWFP, Pakistan: An Empirical Evidence. *European Journal of Social Sciences* – Vol. 18, No. 2.
- Baloch, B.Q, Ali, N., Kiani, S.T, & Ahsan, A. (2010). Relationship between HR Practices and Perceived Employees 'Performance of Bankers in NWFP, Pakistan: An Empirical Evidence. *European Journal of Social Sciences* – Vol. 18, No. 2.er, Vol.20,No.8,pp.516-529
- Barber, A.E. (1998), Recruiting employees: Individual and organizational perspectives, Sage Publications

- Bentler, P. M., & Bonett, D. G. (1980). Significance Tests and Goodness-of-Fit in the Analysis of Covariance Structures, Psychological Bulletin, 88: 588-600.
- Birdi, K., Clegg, C., Patterson, M., Robinson, A., Stride, B.C., Wall, D.T., & Wood, J.S. (2008). The Impact of Human Resource and Operational Management Practices on Company Productivity: A Longitudinal Study. *Personnel Psychology*, Vol. 61, pp. 467–501.
- Boxall, P. & Purcell, J., (2008). Strategy and Human Resource Management, Bristol: Palgrave.
- Buckingham, M., & Coffman, C. (2005). First, break all the rules: What the world's greatest managers do differently? New York: Simon & Schuster.
- Chen, Z, Eisenberger, R., Johnson, K. M., Sucharski, I. L., & Aselage, J. (2009). Perceived organizational support and extra-role performance: Which leads to which? *Journal of Social Psychology*, 149, 119-124.
- Chin W W (1998), The partial least squares approach to structural equation modeling. Lawrence Erlbaum Associates, Mahwah, New Jersey
- Collins, C. J., & Clark, K. D. (2003). Strategic human resource practices, top management team social networks, and firm performance: The role of human resource practices in creating organizational competitive advantage. Academy of management Journal, 46(6), 740-751.https://doi.org/10.2307/30040665
- Collins, C., Erickson, J., Allen, M. (2005). Human Resource Management Practices and firm performance in small business. Cornell University/ Gevity Institute pp. 10.
- Cropanzano, R., & Mitchell, M. S. (2005). Social exchange theory: An interdisciplinary review. Journal of management, 31(6), 874-900.https://doi.org/10.1177/0149206305279602
- Cropanzano, R., & Mitchell, M. S. (2005). Social exchange theory: An interdisciplinary review. *Journal of management*, 31(6), 874-900.https://doi.org/10.1177/0149206305279602
- David G. Partial least squares (PLSSEM). Garson and Statistical Associates Publishing. 2016. p. 1-25
- Delaney, J. T. & Huselid, M. A. (1996) ,The impact of human resource management practices on perceptions of organizational performance. *The Academy of Management Journal*. 39(4). pp. 949-69.
- Doyle, M., (1997). Management development, in Beardwell, I. and Holden, L. (eds) Human Resource Management: A Contemporary Perspective, London: Pitman.
- Duke, A.B., Goodman, J.M., Treadway, D.C. and Breland, J.W. (2009). Perceived organizational support as a moderator of emotional labor/outcomes relationships. *Journal of Applied Social Psychology*. 39 (5) 1013-1034
- Eastin, Matthew S, Glynn, Carroll J, & Griffiths, Robert P. (2007). Psychology of communication technology use in the workplace. *Cyber Psychology & Behavior*, 10(3), 436-443.
- Eisenberger, R., Armeli, S., Rexwinkel, B., Lynch, P.D. and Rhoades, L. (2001). Reciprocation of perceived organizational support. *Journal of Applied Psychology*. 86 (1) 42-51.
- Eisenberger, R., Huntington, R., Hutchison, S., & Sowa, D. (1986). Perceived organizational support. *Journal* of Applied Psychology, 71, 500-507.https://doi.org/10.1037/0021-9010.71.3.500

- Fornell, C., & Larcker, D. F. (1981). Structural equation models with unobservable variables and measurement error: Algebra and statistics. *Journal of marketing research*,382-388. <u>https://doi.org/10.2307/3150980</u>
- Gebre Miruts(2014), Building Civil Service Capacity in Ethiopia: The Case of Tigray Regional State, Public Policy and Administration Research www.iiste.org ISSN 2224-5731(Paper) ISSN 2225-0972(Online)Vol.4, No.8, 2014
- Guan, X., Sun, T., Hou, Y., Zhao, L., & Luan, Y.-Z. (2014). The relationship between job performance and perceived organizational support in faculty members at Chinese universities: a questionnaire survey.
 BMC Medical Education, 14(50).
- Guest, D. (2002). Human Resource Management, Corporate Performance and Employee wellbeing: Building the worker into HRM. *The Journal of Industrial Relations* 44:3 335-358.
- Guest, D.E. (2011). Human resource management and performance: still searching for some answers. *Human Resource Management Journal*, 21(1), 3-13.
- Hair, J. F., Ringle, C. M., & Sarstedt, M. (2013). Partial Least Squares Structural Equation Modeling: Rigorous Applications, Better Results and Higher Acceptance. *Long Range Planning*, 46(1–2), 1–12. <u>http://doi.org/10.1016/j.lrp.2013.01.001</u>
- Hansen, A., Byrne, Z., & Kiersch, C. (2014). How interpersonal leadership relates to employee engagement. *Journal of Managerial Psychology*, 29(8), 953-972.https://doi.org/10.1108/JMP-11-2012-0343
- Harel, G. H. & Tzafrir, S. S. (1999) The effect of human resource management practices on the perceptions of the organizational and market performance of the firm. *Human Resource Management*. 38(3). pp. 185-200.
- Harvey, P., Stoner, J., Hochwarter, W., & Kacmar, C. (2007).Coping with abusive supervision: The neutralizing effects of ingratiation and positive affect on negative employee outcomes. *Leadership Quarterly*, 18, 265–280
- Hassan, S., Hassan, M., & Shoaib, M. (2014). Measuring the Impact of Perceived Organization Support, Psychological Empowerment and Rewards on Employees' Satisfaction: Testing the Mediating Impact of Employee Engagement. World Applied Sciences Journal, 30(5), 652-660.
- Hayton, James C., Carnabuci, G., & Eisenberger, R. (2012). With a little help from my colleagues: A social embeddedness approach to perceived organizational support, *Journal of Organizational Behavior*, 33, 235-249.
- Henseler, J., Dijkstra, T. K., Sarstedt, M., Ringle, C. M., Diamantopoulos, A., Straub, D. W., Ketchen, D. J., Hair, J. F., Hult, G. T. M., and Calantone, R. J. 2014. Common Beliefs and Reality about Partial Least Squares: Comments on Rönkkö & Evermann (2013), *Organizational Research Methods*, 17(2): 182-209.
- Hur, W. M., Han, S. J., Yoo, J. J., & Moon, T. W.(2015). The moderating role of perceived organizational support on the relationship between emotional labor and job-related outcomes. Management Decision, 53(3), 605-624.https://doi.org/10.1108/MD-07-2013-0379
- Hur, W. M., Won Moon, T., & Jun, J. K. (2013). Therole of perceived organizational support on emotional labor in the airline industry. *International Journal of Contemporary Hospitality Management*, 25(1), 105-123.https://doi.org/10.1108/09596111311290246

- Hur, Won-Moo., Han, Su-Jin., Yoo, Jeong-Ju., Moon, Tae-Won (2015). The moderating role of perceived organizational support on the relationship between emotional labor and job-related outcomes. Management Decision, 53 (3) 605 624.
- Huselid, M. A. (1995). The impact of human resource management practices on turnover, productivity, and corporate financial performance. *Academy of Management Journal*, 38(3),635–672. http://doi.org/10.2307/256741
- Huselid, M. A., Jackson, S. E. & Schular, R. S. (1995). The significance of human recourse management implementation effectiveness for corporate financial performance. Paper presented to the Academy of Management Conference, Vancouver, 6-9 August. In press, *Academy of Management Journal*.
- Johnson, Pamela R, & Indvik, Julie. (2003). The organizational benefits of reducing cyberslacking in the workplace. Paper presented at the Allied Academies International Conference. Academy of Organizational Culture, Communications and Conflict. Proceedings.
- Khan, A.M. (2010). Effects of Human Resource Management Practices on Organizational Performance An Empirical Study of Oil and Gas Industry in Pakistan. *European Journal of Economics, Finance and Administrative Sciences*, Issue 24.
- Khatri, N. (1999). Emerging issues in Strategic HRM IN Singapore. International Journal of Manpower, Vol.20,No.8,pp.516-529.
- Kurtessis, J.N., Eisenberger, R., Ford, M.T., Buffardi, L.C., Stewart, K.A. and Adis, C.S. (2015) Perceived Organizational Support a Meta-Analytic Evaluation of Organizational Support Theory. *Journal of Management*, 31, 874-900.
- Lynch, P. D., Eisenberger, R., & Armeli, S. (1999). Perceived organizational support: Inferior-versus-superior performance by wary employees. *Journal of Applied Psychology*, 84, 467-483. pp. 142-156
- Mackay, M. M., Allen, J. A., & Landis, R. S. (2017). Investigating the incremental validity of employee engagement in the prediction of employee effectiveness: A meta-analytic path analysis. *Human Resource Management Review*, 27(1), 108-20.https://doi.org/10.1016/j.hrmr.2016.03.002
- Marwat, A.Z., Qureshi, M.T., & Ramay, M.I. (2009). Impact of Human Resource Management (HRM) Practices on Employees Performance: A Case of Pakistani Telecom Sector. Unpublished Paper.
- Mathis, C.L., Fredrick, G.Y. and Kenneth, O.P. (2009), One more time. How do you motivate employees? *Harv. Bus. Rev.* 46. (1): 53-62.
- Mone, Edward M., & London, M. (2010). Employee engagement: Through effective performance management. A practical guide for managers. Routledge Press. NY.
- Nazir, O., & Islam, J. U. (2017). Enhancing organizational commitment and employee performance through employee engagement: An empirical check. South Asian Journal of Business Studies, 6(1), 98-114.https://doi.org/10.1108/SAJBS-04-2016-0036
- Neves, P. & Eisenberger, R. (2012). Management communication and employee performance: The contribution of perceived organizational support. *Human Performance*, 25. 452-464
- Nitzl, C., Roldán, J. L., and Cepeda Carrión, G. (2016). Mediation Analysis in Partial Least Squares Path Modeling: Helping Researchers Discuss More Sophisticated Models, Industrial Management & Data Systems, 119 (9), 1849-1864.

- Paul and Anantharaman (2003) Impact of people management practices on organizational performance: Analysis of a causal model. *International Journal of Human Resource Management*, 14(7), 1246-1266.
- Reichers, A. E. (1985). A review and reconceptualization of organizational commitment. *Academy of Management Review*, 72,460-471.
- Reichers, A. E. (1986). Conflict and organizational commitments. Journal of Applied Psychology, 71, 508-514
- Rhoades, L., & Eisenberger, R. (2002). Perceived organizational support: a review of the literature. *Journal of applied psychology*, 87(4), 698.https://doi.org/10.1037/0021-9010.87.4.698
- Richard, R. (2009), 'The impact of job satisfaction on turnover intent: a test of structural measurement model using a national sample of workers.' Soc. Sci. J., 38: 233-51.
- Rundle, S.J.(1997). Flexibility, adaptiveness and responsiveness (FAR-ness) as the key success factors in market entry in the south east Asian growth wedge. PhD thesis, Department of Management, Monash University, Victoria.
- Saks, A. M. (2006). Antecedents and consequences of employee engagement. *Journal of managerial psychology*, 21(7), 600-619.https://doi.org/10.1108/02683940610690169
- Schaufeli, W. B., Bakker, A. B., & Salanova, M. (2006). The measurement of work engagement with a short questionnaire a cross-national study. *Educational and Psychological Measurement*, 66(4), 701-716
- Schaufeli, W. B., Bakker, A. B., & Salanova, M. (2008) Employees Commitment to the organization: the contribution of perceived organizational support. *Journal of Applied Psychology*, 86(5), 825-836.
- Schaufeli, W. B., Salanova, M., González-Romá, V., & Bakker, A. B. (2002). The measurement of engagement and burnout: A two sample confirmatory factor analytic approach. *Journal of Happiness studies*, 3(1), 71-92.https://doi.org/10.1023/A:1015630930326
- Shahzad, K., Bashir, S., & Ramay, M. (2008). Impact of HR Practices on Perceived Performance of University Teachers in Pakistan. *International Review of Business Research Papers*, Vol. 4 No.2 March 2008 Pp.302-315.
- Shanock, S. & Eisenberger, R. (2006). When Supervisors feel supported: Relationships with subordinates' perceived supervisor support, perceived organizational support and performance. *Journal of Applied Psychology*, 91, 689-695.
- Shore, L.M. & Shore, T.H. (1995). "Perceived organizational support and organizational justice." In Cropanzano, R.S. & K.M. Kacmar (Eds.). Organizational politics, justice, and support: Managing the social climate of the workplace, 149-164. Westport, CT: Quorum
- Soss, M., Eisenberger, R., Restubog, S. L. D., & Zagenczyk, T. J. (2013). *Journal of Applied Psychology* © 2012 American Psychological Association 2013, Vol. 98, No. 1, 158–168
- Soss, M., Eisenberger, R., Restubog, S. L. D., & Zagenczyk, T. J. (2013). *Journal of Applied Psychology* © 2012 American Psychological Association 2013, Vol. 98, No. 1, 158–168
- Tenenhaus M, Vinzi V E, Chatelin Y M and Lauro C 2005 PLS path modelling. Comput. Stat. Data Anal.48(1): 159–205. doi: 10.1016/j.csda.2004.03.005

- Tepper, B. J., Duffy, M. K., Hoobler, J. M., & Ensley, M. D. (2004).Moderators of the relationship between coworkers' organizational citizenship behavior and fellow employees' attitudes. *Journal of Applied Psychology*, 89, 455–465.
- Wong, Ken Kwong-Kay. (2013). Partial least squares structural equation modeling (PLS-SEM) techniques using SmartPLS. Marketing Bulletin, 24(1), 1-32.
- Wright, P. M., & Kehoe, R. R. (2008). Human resource practices and organizational commitment: A deeper examination. Asia Pacific Journal of Human Resources, 46(1), 6-20.https://doi.org/10.1177 /1038411107086540.
- Zhao, X., Lynch, J. G., and Chen, Q. (2010). Reconsidering Baron and Kenny: Myths and Truths About Mediation Analysis. *Journal of Consumer Research*, 37(2), 197–206.
- Chin WW. The partial least squares approach for structural equation modeling. In: Marcoulides GA, editor.Methodology for Business and Management. Modern Methods for Business Research. Mahwah, NJ, US: *Lawrence Erlbaum Associates Publishers*; 1998. pp. 295-336
- Chuan CL. Jabatan Penyelidikan. Sample Size Estimation Using Krejcie and Morgan and Cohen Statistical Power Analysis: A Comparison.Available from: <u>http://www.ipbl.edu.my/portal/penyelidikan</u> /jurnalpapers/jurnal2006/chua06.pdf